CHROMATOGRAPHY REFRIGERATORS Sliding Doors

EM - Series • EMGR33C • EMGR48C • EMGR69C









▲ EMGR48C

Cabinet Construction

Heavy duty white coated steel for cabinet interior and exterior. High quality stainless steel interior floor with round edges for convenient cleaning. ABS evaporator drain covers. 2.5" thick high density foamed-in-place polyure-thane insulation. Adjustable screw legs for leveling. One additional heavy duty adjustable screw leg located at bottom of front cabinet for weight support for model EMGR69C.

Refrigeration System

- · Bottom mounted condensing unit
- Removable bottom grill and slide-out condensing unit for easy repair and maintenance
- Oversized condenser and evaporator coils quickly achieve and maintain desired temperature
- Forced-air cooling with oversized evaporator fan motors provide balanced airflow throughout cabinet to ensure faster temperature drop
- · Environmentally friendly CFC free R-134A refrigerant
- · Air defrost controlled by thermostat
- · Copper tube and aluminum fin evaporator with anti-corrosive coating
- · Energy efficient condensate drain pan with wicking pads for self sufficient condensation removal
- · Two electrical cords, pre-wired and ready to plug, 115V/60Hz/1Ph, NEMA 5-15P

Lighting

Shielded vertical LED interior lighting with on/off switch for energy efficiency, minimal heat generation and enhanced illumination

Doors

- · Black PVC door frames
- Low emissivity double pane glass system reflects UV rays and improves insulation for maximized energy efficiency
- · Automatic self-close by weight
- · Removable doors and stainless steel tracks for easy cleaning
- Sliding door bumpers minimize impact upon closure and protects door handles from breakage

Shelving

- · Four epoxy coated wire shelves per section
- · Stainless steel pilasters and shelf clips

Temperature Control

- · Factory preset temperature, 35°F
- · Temperature setting range from 32°F to 42°F
- · Easy to set thermostat dial

Option

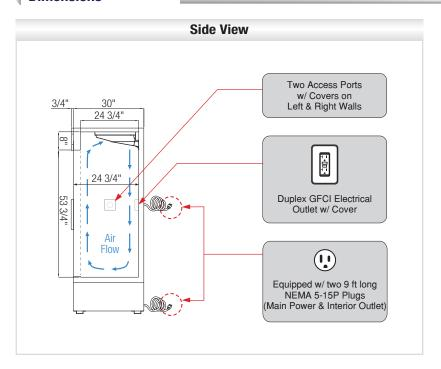
 \cdot 2 1/2" and 4" diameter casters (3 1/2"and 5" overall height)

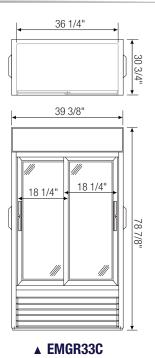
Chromatography Features

- \cdot Access ports on sidewalls for running lines, probes and cords
- · Water-proof, heavy duty receptacle cover with lockable tabs
- \cdot Interior duplex GFCI electrical outlet safely located at the back wall



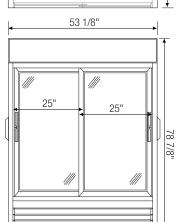
Dimensions







50"



30 3/4" 72 7/8" 23 3/4" 23 3/4" 23 3/4"

69 5/8"

▲ EMGR48C

▲ EMGR69C

Model	Ref/ Frz/ Dual	# of Doors	Capacity (Cu.Ft.)	HP	BTU/HR [†]	Refrigerant	# of Shelves	Power (V-Hz-Ph)	Amps	Crated Weight (LBS)	Exteri	or Dime (Inches) D			or Dimen (Inches) D	
EMGR33C	Ref	2 (sliding)	33	1/3	2,555	R-134A	8	115-60-1	10.40	410	39 3/8	30 3/4	78 7/8	36 1/4	24 3/4	61 3/4
EMGR48C	Ref	2 (sliding)	48	1/2+	3,429	R-134A	8	115-60-1	10.40	520	53 1/8	30 3/4	78 7/8	50	24 3/4	61 3/4
EMGR69C	Ref	3 (sliding)	69	3/4+	4,574	R-134A	12	115-60-1	11.00	668	72 7/8	30 3/4	78 7/8	69 5/8	24 3/4	61 3/4

^{* :} Exterior length does not include protruding access ports.











Ref = Refrigerator

^{† :} Based on evaporating temperature of 23°F (-5°C) & condensing temperature of 131°F (55°C).