

# "S16MS" Machine Stands

w/ 16 Gauge Stainless Steel Work Top w/ Galvanized Base



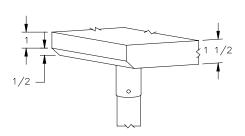


#### 16 GAUGE TOP w/ GALVANIZED BASE

20"WIDE	Qty	24"WIDE	Qty	30"WIDE	Qty
S16MS01		S16MS02		S16MS05	
S16MS03		S16MS04			

#### **FEATURES:**

- \* 16 Gauge Stainless Steel Top
   Type 300 stainless steel with # 3 polish, satin finish
- \* Reinforced with 1"x2" channel running entire length of table
- \* Galvanized Base and Bracing 100% pre-galvanized steel - **Not Plated**
- \* Bracing adjustable to desired height
- \* Adjustable bullet feet
- \* Shipped knocked-down, easy to assemble
- \* All models are approved by the National Sanitation Foundation and the U.S. Department of Agriculture.



STALLION SAFETY EDGE

#### **CONSTRUCTION:**

Top: Stainless Steel Tops are TIG welded, Exposed welds are

polished to match adjacent surface.
Galvanized frame is MIG welded

## MATERIAL:

Base:

Top: 16 gauge Stainless Steel

Type 300 stainless steel with # 3 polish, satin finish Bracing: 1 1/4" Round O.D. 18 gauge tubular galvanized steel

100% pre-galvanized steel - Not Plated

Legs: 1 5/8" Round O.D., 16 gauge tubular galvanized steel

100% pre-galvanized steel - Not Plated

Gussets: Galvanized Steel

Feet: 1" adjustable galvanized bullet feet

OPTIONAL ACCESSORIES

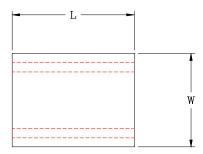
	MODEL #	Qty
WELDED SET-UP		

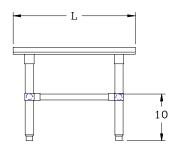
## **John Boos & Co**

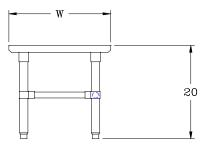
315 South First Street - Effingham, IL 62401 Phone: 217-347-7701 - Fax: 217-347-7705

Email: sales@johnboos.com - Web-site: www. johnboos.com

### **DETAILED SPECIFICATIONS**







All units ship unassembled for reduced shipping cost.

All dimensions are typical.

Tolerance +/- .500".

**16 GAUGE TOP & BRACING** 

L	20" WIDE	WT.	24" WIDE	WT.	30" WIDE	WT.
24	S16MS01	31	S16MS02	33	S16MS05	42
30	S16MS03	35	S16MS04	38		



