

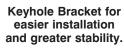


## LARGE BOWL HAND SINK WITH PEDESTAL BASE



7-PS-86

| Item #:\_\_\_\_\_ Qty #: \_\_\_\_\_ | Model #: \_\_\_\_\_ | Project #: \_\_\_\_\_





#### **FEATURES:**

One piece Deep Drawn sink bowl design.

Sink bowl is 16" x 20" x 8".

All sink bowls have a large liberal radii with a minimum dimension of 2" and are rectangular in design for increased capacity.

Keyhole wall mount bracket and 2 support brackets (hardware included)

Stainless steel basket drain 1-1/2" IPS.

Flush-to-wall unit.

"Hands Free" splash mounted gooseneck faucet furnished with aerator.

Foot Pedal Valve for water operation.

Easy removable panel to access hidden plumbing.

#### **CONSTRUCTION:**

All TIG welded.

Welded areas blended to match adjacent surfaces and to a satin finish.

Die formed Countertop Edge with a No-Drip offset.

One sheet of stainless steel - No Seams.

#### **MATERIAL:**

Heavy gauge type 304 series stainless steel.

Wall mounting bracket is galvanized and of offset design.

All fittings are brass / chrome plated unless otherwise indicated.

#### **MECHANICAL:**

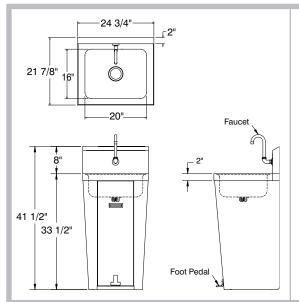
Single pedal mixing valve with 3/8" NPT Female. Built in check valve. Front operated temperature adjustment.

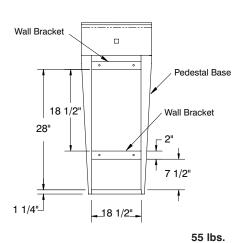
(Contractor on site must connect faucet to foot pedal operated valves.)

Standard Faucet conforms to NSF 61 Standard 9. Faucets Meet Federal Lead Free Standards

For Replacement Faucets & Upgrades, Drains & Accessories Visit our website at www.advancetabco.com

### TOL ± .500" DIMENSIONS and SPECIFICATIONS ALL DIMENSIONS ARE TYPICAL





**REAR VIEW OF PEDESTAL BASE UNITS** 

# NOW AVAILABLE 7-PS-92 - Tankless Electric Heater Only Needs Cold Water Supply Please See Tankless Heater Specification Sheet for Details





Customer Service Available To Assist You 1-800-645-3166 8:30 am - 8:00 pm E.S.T.

For Orders & Customer Service: Email: customer@advancetabco.com or Fax: 631-242-6900 For Smart Fabrication™ Quotes:
Email: smartfab@advancetabco.com or Fax: 631-586-2933