

ITEM NO:	
PROJECT:	
DATE:	

Combination Convertible Service Above Refrigerated Self-Service Case

	NR3651RRSSV
П	NR4851RRSSV

Lengths include end panels 35-3/4"L x 33"D x 50-3/4"H 47-3/4"L x 33"D x 50-3/4"H



Conforms to NSF STD 7

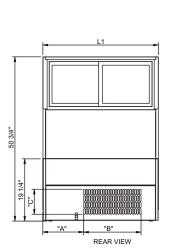
STANDARD FEATURES

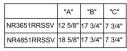
- NOTE: Contact Factory for lead time
- Breeze~E (Type-II) w/ EnergyWise s/c refrigeration
- Blue Fin coated coil
- Clear glass shelf, lighted (LED 3500K) in upper display
- Compressor air intake from rear and out front panel at toe kick. Front panel cannot be blocked.
- Condensate pan (self-contained refrig. only)
- Convertible baffle in upper display
- Fixed vertical glass
- Integrated average product temperature of 40°F or less
- LED top light
- One piece formed ABS plastic tub
- One vear parts & labor: 5 year compressor warranty

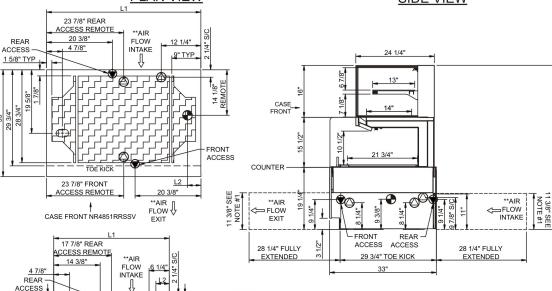
	■ One year parts & labor; 5 year compressor warranty										
Features	Standard	Options									
EXTERIOR COLOR	□ Black	□ Painted (non-stock colors, specify RAL#) □ Painted (stock colors, specify RAL#) □ Stainless steel									
INTERIOR COLOR	□ Black	 □ NOTE: Interior color must be FDA & NSF approved □ Painted (stock colors, specify RAL#) □ Stainless steel 									
PANEL EXTERIOR	 Laminated (non-premium) Confirm pattern/grain direction 	 □ Laminated (premium) Confirm pattern/grain direction □ Stainless steel 									
BASE SUPPORT	 Adjustable, locking casters (n/a w/ remote ref.) 	□ 6"H stainless steel legs□ Shims (standard w/ remote)									
LOWER FRONT PANEL	□ Black	□ Painted (stock colors, specify RAL#)□ Stainless steel									
LOWER REAR	□ Solid back panel	 □ Clear glass rear sliding doors □ Reflective glass rear sliding doors 									
LOWER REAR PANEL	□ Black	□ Painted (stock colors, specify RAL#)□ Stainless steel									
UPPER REAR	□ Clear glass rear sliding doors	□ Reflective glass rear sliding doors									
LIGHTS	□ LED 3500K w/ frosted lens	□ LED 3000K w/ frosted lens □ LED 4000K w/ frosted lens									
ELECTRICAL CONNECT	6' straight blade power cord (self-cont.)	□ 6' locking power cord (self-cont.)□ Electrical leads (remote)									
REFRIGERATION	□ Breeze~E (Type-II) w/ EnergyWise s/c refrigeration (rear access)	 □ Breeze~E (Type-II) w/ EnergyWise s/c refrigeration (front access) □ NOTE: Remote only available w/base w/shims □ Remote w/thermostat, solenoid & TXV (front access) □ Remote w/thermostat, solenoid & TXV (rear access) 									
MISCELLANEOUS		 □ Lower rear door lock □ Second year parts & labor warranty (excludes compressor) □ Upper rear door lock 									
ACCESSORIES		 □ 2"H Full depth display riser(s) for lower display □ Clean Sweep® coil cleaner (n/a w/remote) □ Clear acrylic security cover, removable, locking □ Night curtain, retractable, non-locking 									



Intended Environment: Type II - Designed to operate in ambient conditions of 80°F and 60% relative humidity unless noted otherwise in system information below Intended Product To Be Displayed Warmest Avg Prod Temp ° F Zone 40 ΑII Packaged / unpackaged refrigerated products **REAR VIEW** PLAN VIEW SIDE VIEW







NOTES

- 11 3/8" TALL, FULL WIDTH OF CASE OPENING IN CABINET OR COUNTER IS REQUIRED TO PULL OUT REFRIGERATION SYSTEM.
- BACK OF COUNTER / CABINET MUST BE VENTED PROPERLY FOR ADEQUATE AIRFLOW TO CONDENSER.
- 3. **REPRESENTS REAR PULLOUT REFRIGERATION. AIR FLOW INTAKE AND EXIT DETAILS ARE REVERSED WITH FRONT PULLOUT REFRIGERATION OPTION.
- 4. SELF-CONTAINED ACCESS ONLY BY PULLING OUT CONDENSER UNIT.

NOTE: ALL DIMENSIONS APPROXIMATE

© ELECTRICAL JUNCTION BOX (SUPPLIED WITH 6" LEADS OR POWER CORD). REMOTE FLOOR SINK & UTILITIES ACCESS AREA.

LOCATION OF DRAIN TUBE FOR REMOTE REF. ONLY (SUPPLIED WITH $\frac{3}{4}$ " OR $1\frac{1}{2}$ " PVC TUBE).

SELF-CONTAINED CASE SERVICE ACCESS AREA

REFRIGERATION LINE CONNECTION.

DRY CASE SERVICE ACCESS AREA.

	Model Technical Specifications														
Model	L"	L1"	L2"	System Circuit Volts			Phs	Freq	Amps ***	Watts	Wires	NEMA Plug	SST	втин	Est Wt
NR3651RRSSV	N/A	35.75	4.13	Remote(Type II)	Circuit #1	110-120	1	60	1.90	50	2+G	Leads Multiple	20.00	2250	900
				Self-Contained	Circuit #1	110-120	1	60	16.00	1,183	2+G	5-20P or L5-20P	N/A	N/A	
NR4851RRSSV	N/A	47.75	4.13	Remote(Type II)	Circuit #1	110-120	1	60	2.26	76	2+G	Leads Single	20.00	3000	1,000
				Self-Contained	Circuit #1	110-120	1	60	15.56	1,187	2+G	5-20P or L5-20P	N/A	N/A	

FRONT

14 3/8

17 7/8" FRONT ACCESS REMOTE

ACCESS

*** Does not include electric defrost on freezer models.

Regulatory Approvals:

All Models Accordance with AHRI Std 1200 ETL Listed to UL 471

ETL Listed to CAN/CSA 22.2 No. 120

ETL Sanitation to NSF 7





33"

TYP

TOE KICK

**AIR

EXIT

**AIR [

CASE FRONT NR3651RRSSV

Important Notes:

1) ELECTRICAL NOTE: If GFCI is required, a GFCI breaker MUST be used in lieu of a GFCI receptacle.